

Do it yourself

Tennis Ball Treat


## What you'll need:

- 1 Tennis ball
- Dog treats
- Scissors





Cut an opening along the white line of the tennis ball.





Place a handful of your dogs' favourite treats inside the tennis ball.





## Thanks for downloading We hope you enjoy our tennis ball treat!

If you'd like to share with us your amazing creation, you can use the hashtag: **#mypet** 



